

M12 male 0 $^{\circ}$ / M12 female 0 $^{\circ}$ LED

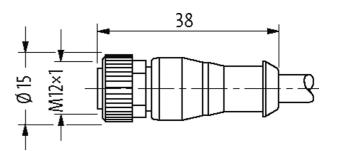
PUR 3x0.34 gy UL/CSA+drag chain 5m

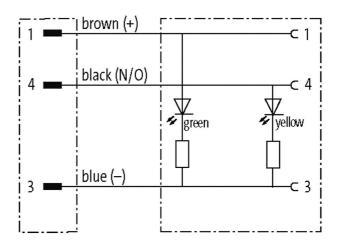
Male straight – female straight M12 – M12, 3-pole LED (yellow/green) Art-No. 7005 - M12 Lite - (plastic hexagonal screw) on request Plastic housings with good resistance against chemicals and oils. The resistance to aggressive media should be individually tested for your application. Further details on request. Further cable lengths on request.

Link to Product

Illustration







Product may differ from Image

	cut us Listed	* only for products with UL/CSA approved cable	
Form			
Form		40331	

Liability for the correctness completeness and topicality of the information is restricted to gross negligence. Version: 02/21

Murrelektronik GmbH | Falkenstraße 3 | 71570 Oppenweiler | Fon +49 (71 91) 47-0 | Fax +49 (71 91) 47-491000 | shop@murrelektronik.com | shop.murrelektronik.com



Operating voltage	24 V DC ±25%
Operating voltage (only UL listed)	30 V DC
Rated surge voltage	0.8 kV
Operating current per contact	max. 4 A
No. of poles	3
Material group	IEC 60664-1, category I
Coding	A-coded
LED display	LED (yellow/green)
Locking of ports	Screw thread (M12×1 mm) recommended torque 0.6 Nm, self-securing
Compression gland	M12 (SW13)
Protection	IP65, IP66K, IP67 inserted and tightened (EN 60529)
Material	PUR
Locking material	Zinc die casting, matte nickel plated
suitable for corrugated tube (internal Ø)	10 mm
General data	
Standards	DIN EN 61076-2-101 (M12)
Mounting method	inserted, tightened
Material (contact)	Copper alloy
Material (contact surface)	Au
Pollution Degree	3
Temperature range	-25+85 °C, depending on cable quality
Cables	
No./diameter of wires	3× 0.34 mm²
C-track properties	10 Mio.
Wire isolation	PP (br, bl, bk)
Material (jacket)	PUR (UL/CSA)
Outer Ø	4.1 mm ±5%
Bend radius (moving)	10× outer Ø
Temperature range (fixed)	-40+80 °C
Temperature range (mobile)	-25+80 °C
Cable identification	233
Cable Type	3 (PUR)
	cURus (AWM-Style 20549/10493); CE conform
Approval (cable) Cable weight [g/m]	29,70
Material (wire)	Cu wire, bare
	max. 57 Ω/km (20 °C)
Resistor (core) Single wire Ø (core)	0.1 mm
Construction (core) Diameter (core)	$42 \times 0.1 \text{ mm} \text{ (multi-strand wire class 6)}$ $3 \times 0.34 \text{ mm}^2$
AWG	similar to AWG 22
Material (wire isolation)	PP
Material property (wire isolation)	CFC-, halogen-, cadmium-, silicone- and lead-free
Shore hardness (wire isolation)	70 ±5 D
Wire-Ø incl. isolation	1.25 mm ±5%
Color/numbering of wires	br, bk, bl
Stranding combination	3 wires twisted
Shield	no
Material (jacket)	PUR

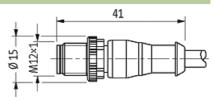
The information in this brochure has been compiled with the utmost care.

Liability for the correctness completeness and topicality of the information is restricted to gross negligence. Version: 02/21

Murrelektronik GmbH | Falkenstraße 3 | 71570 Oppenweiler | Fon +49 (71 91) 47-0 | Fax +49 (71 91) 47-491000 | shop@murrelektronik.com | shop.murrelektronik.com

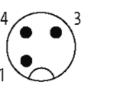


Material property (jacket)	CFC-, halogen-, cadmium-, silicone- and lead-free, matt, low-adhesion, machine easy to process, abrasion- resistant, hydrolysis and microbial resistant	
Shore hardness (jacket)	90 ±5 A	
Outer-Ø (jacket)	4.1 mm ±5%	
Color (jacket)	gray	
chemical resistance	good resistance to oil, gasoline and chemicals (EN 60811-404)	
thermal resistance	flame retardand UL 1581 Section 1090 (H), CSA FT2 / IEC 60332-2-2	
Nominal voltage	300 V AC	
Test voltage	2500 V AC	
Current load capacity	to DIN VDE 0298-4	
Temperature range (fixed)	-40+80 °C, (+90 °C at max. 10 000 operating hours)	
Temperature range (mobile)	-25+80 °C, (+90 °C at max. 10 000 operating hours)	
Bend radius (fixed)	5× outer Ø	
Bend radius (moving)	10× outer Ø	
No. of bending cycles (C-track)	max. 10 Mio. (25 °C)	
Travel speed (C-track)	max. 3 m/s	
Acceleration (C-track)	max. 10 m/s ²	
Torsion stress	±180°/m	
No. of torsion cycles	max. 2 Mio. (25 °C)	
Torsion speed	35 cycles/min	
Jacket Color	gray	
Commercial data		
country of origin	CZ	
customs tariff number	85444290	
EAN	4048879408073	
eClass	27279218	
Packaging unit	1	
Sketch		



Male

Female





Product may differ from Image

The information in this brochure has been compiled with the utmost care. Liability for the correctness completeness and topicality of the information is restricted to gross negligence. Version: 02/21

Murrelektronik GmbH | Falkenstraße 3 | 71570 Oppenweiler | Fon +49 (71 91) 47-0 | Fax +49 (71 91) 47-491000 | shop@murrelektronik.com | shop.murrelektronik.com