DATASHEET - FAZ-D13/3



Miniature circuit breaker (MCB), 13 A, 3p, characteristic: D

Powering Business Worldwide*

Part no. FAZ-D13/3 Catalog No. 278894 Alternate Catalog FAZ-D13/3

No.

EL-Nummer 1695231

(Norway)

Similar to illustration

110	IMORN	nro	arom
DE	livery	ulu	uranı

zonion, program			
Basic function			Miniature circuit-breakers
Number of poles			3 pole
Tripping characteristic			D
Application			Switchgear for industrial and advanced commercial applications
Rated current	In	Α	13
Rated switching capacity acc. to IEC/EN 60947-2	I _{cu}	kA	15
Product range			FAZ

Technical data

Electrical

		IEC/EN 60947-2 IEC/EN 60898
U _e	V	
U _e	V AC	240/415
	V DC	60 (per pole)
I _{cu}	kA	15
	kA	7.5
		B, C, D, K, S, Z
	A gL/gG	125
		3
Operations		> 10000
		as required
	mm	45
	mm	80
	mm	17.5
		IEC/EN 60715 top-hat rail
		IP20, IP40 (when fitted)
		Twin-purpose terminals
		Finger and back-of-hand proof to BGV A2
	mm ²	
	mm ²	1 x 25
	mm ²	2 x 10
	mm	0.8 2
	U _e	Ue VAC VDC Icu kA A gL/gG Operations mm mm mm mm mm mm mm mm² mm²

Design verification as per IEC/EN 61439

Mounting position

Technical data for design verification			
Rated operational current for specified heat dissipation	In	Α	13
Heat dissipation per pole, current-dependent	P _{vid}	W	0
Equipment heat dissipation, current-dependent	P _{vid}	W	5.9

As required

Static heat dissipation, non-current-dependent	P_{vs}	W	0
Heat dissipation capacity	P _{diss}	W	0
Operating ambient temperature min.		°C	-40
Operating ambient temperature max.		°C	75
			linear, per +1 °C, results in a 0.5% reduction of current carrying capacity
IEC/EN 61439 design verification			
10.2 Strength of materials and parts			
10.2.2 Corrosion resistance			Meets the product standard's requirements.
10.2.3.1 Verification of thermal stability of enclosures			Meets the product standard's requirements.
10.2.3.2 Verification of resistance of insulating materials to normal heat			Meets the product standard's requirements.
10.2.3.3 Verification of resistance of insulating materials to abnormal heat and fire due to internal electric effects $\frac{1}{2} = \frac{1}{2} \left(\frac{1}{2} + \frac{1}{2} \right) \left(\frac{1}{2} + \frac{1}{2} + \frac{1}{2} \right) \left(\frac{1}{2} + \frac{1}$			Meets the product standard's requirements.
10.2.4 Resistance to ultra-violet (UV) radiation			Meets the product standard's requirements.
10.2.5 Lifting			Does not apply, since the entire switchgear needs to be evaluated.
10.2.6 Mechanical impact			Does not apply, since the entire switchgear needs to be evaluated.
10.2.7 Inscriptions			Meets the product standard's requirements.
10.3 Degree of protection of ASSEMBLIES			Does not apply, since the entire switchgear needs to be evaluated.
10.4 Clearances and creepage distances			Meets the product standard's requirements.
10.5 Protection against electric shock			Does not apply, since the entire switchgear needs to be evaluated.
10.6 Incorporation of switching devices and components			Does not apply, since the entire switchgear needs to be evaluated.
10.7 Internal electrical circuits and connections			Is the panel builder's responsibility.
10.8 Connections for external conductors			Is the panel builder's responsibility.
10.9 Insulation properties			
10.9.2 Power-frequency electric strength			Is the panel builder's responsibility.
10.9.3 Impulse withstand voltage			Is the panel builder's responsibility.
10.9.4 Testing of enclosures made of insulating material			Is the panel builder's responsibility.
10.10 Temperature rise			The panel builder is responsible for the temperature rise calculation. Eaton will provide heat dissipation data for the devices.
10.11 Short-circuit rating			Is the panel builder's responsibility. The specifications for the switchgear must be observed.
10.12 Electromagnetic compatibility			Is the panel builder's responsibility. The specifications for the switch gear must be observed. $\label{eq:constraint}$
10.13 Mechanical function			The device meets the requirements, provided the information in the instruction leaflet (IL) is observed.

Technical data ETIM 7.0

Concurrently switching N-neutral

Over voltage category

Pollution degree

Circuit breakers and fuses (EG000020) / Miniature circuit breaker (MCB) (EC000042)

Release characteristic D Number of poles (total) 3 3 Number of protected poles Rated current Α 13 ٧ 400 Rated voltage Rated insulation voltage Ui ٧ 440 kV 4 Rated impulse withstand voltage Uimp Rated short-circuit breaking capacity Icn EN 60898 at 230 V kΑ 10 Rated short-circuit breaking capacity Icn EN 60898 at 400 V kΑ 10 Rated short-circuit breaking capacity Icu IEC 60947-2 at 230 V kΑ 15 Rated short-circuit breaking capacity Icu IEC 60947-2 at 400 V $\,$ kA 15 Voltage type AC Hz 50 - 60 Frequency **Current limiting class** 3 Suitable for flush-mounted installation No

Electric engineering, automation, process control engineering / Electrical installation, device / Miniature circuit breaker system (MCB) / Miniature circuit breaker (MCB) (ecl@ss10.0.1-27-14-19-01 [AAB905014])

No

3

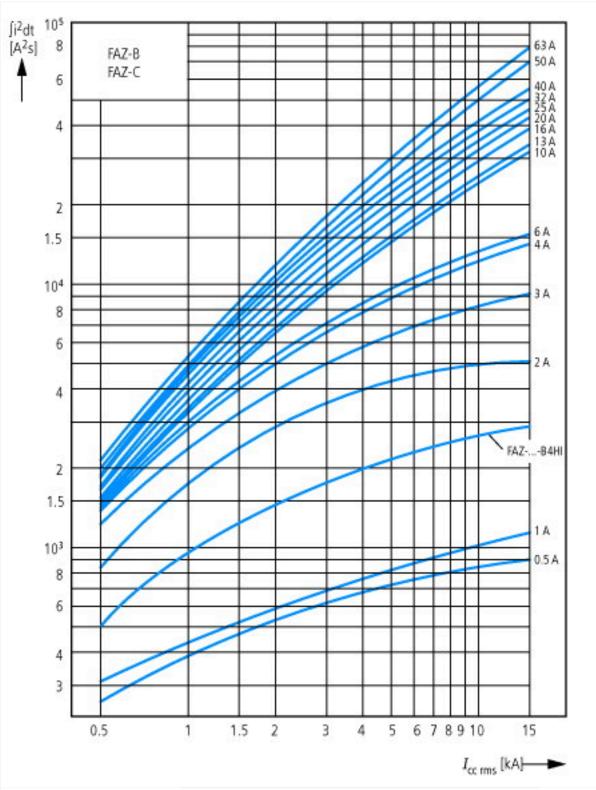
2

Additional equipment possible		Yes
Width in number of modular spacings		3
Built-in depth	mm	70.5
Degree of protection (IP)		IP20
Ambient temperature during operating	°C	-25 - 75
Connectable conductor cross section multi-wired	mm²	1 - 25
Connectable conductor cross section solid-core	mm²	1 - 25

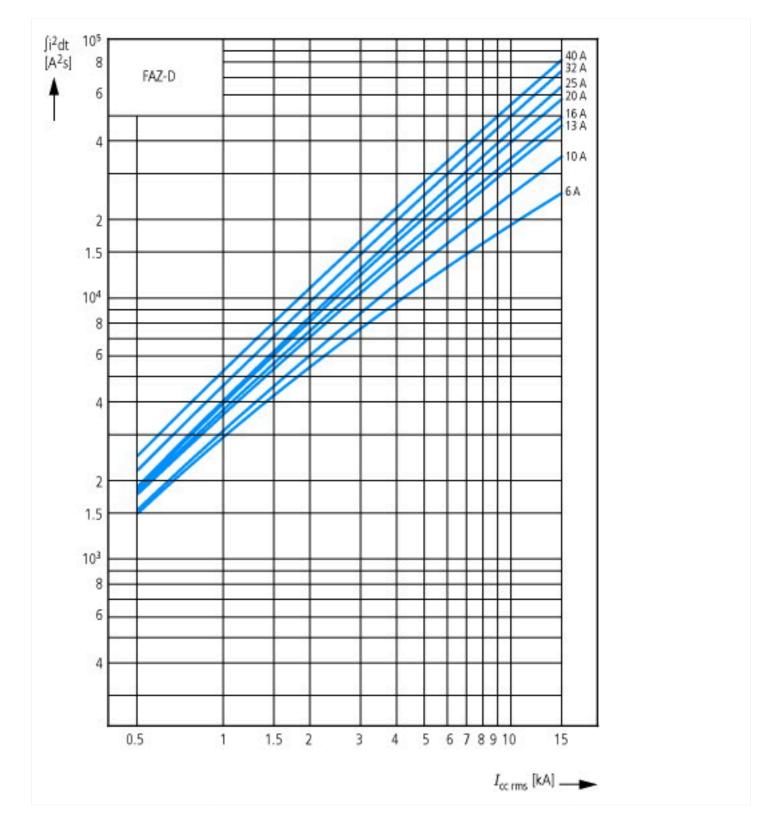
Approvals

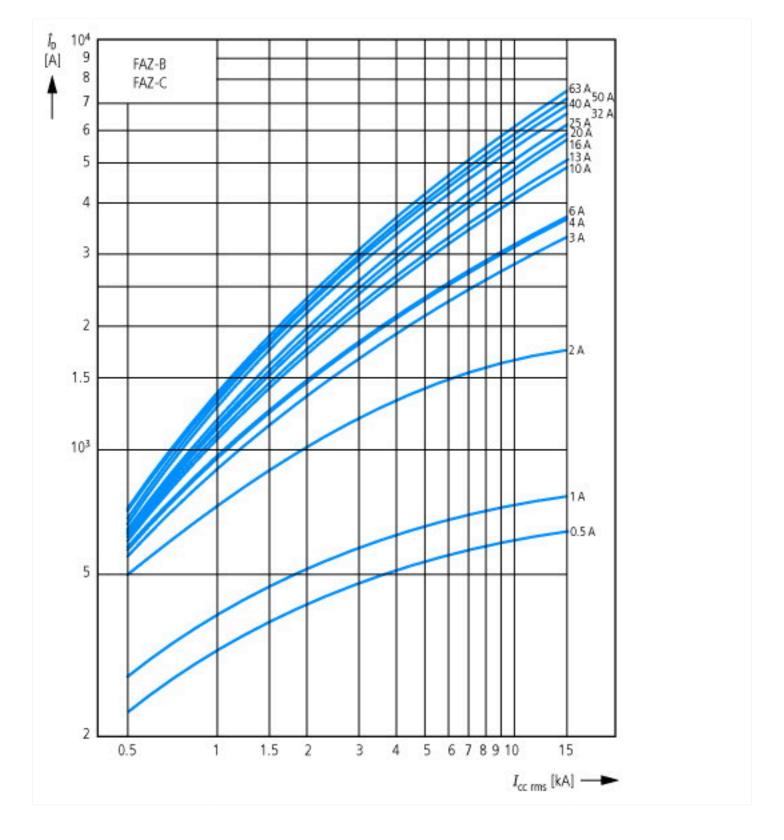
Product Standards	IEC/EN 60947-2; IEC/EN 60898; EN 45545-2; IEC 61373; UL 1077; CSA-C22.2 No. 235; CE marking
UL File No.	E177451
UL Category Control No.	QVNU2, QVNU8
CSA File No.	204453
CSA Class No.	3215-30
North America Certification	UL recognized, CSA certified
Conditions of Acceptability	Supplementary Protector only
Suitable for	Branch Circuits; not as BCPD
Current Limiting Circuit-Breaker	No
Max. Voltage Rating	480Y/277 VAC
Degree of Protection	IEC: IP20; UL/CSA Type: -

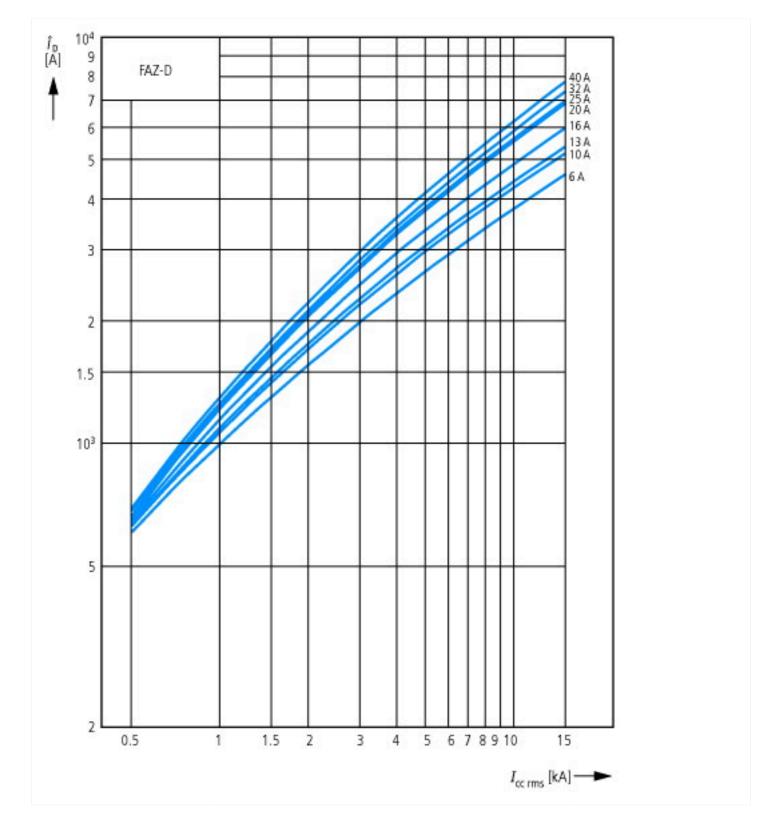
Characteristics

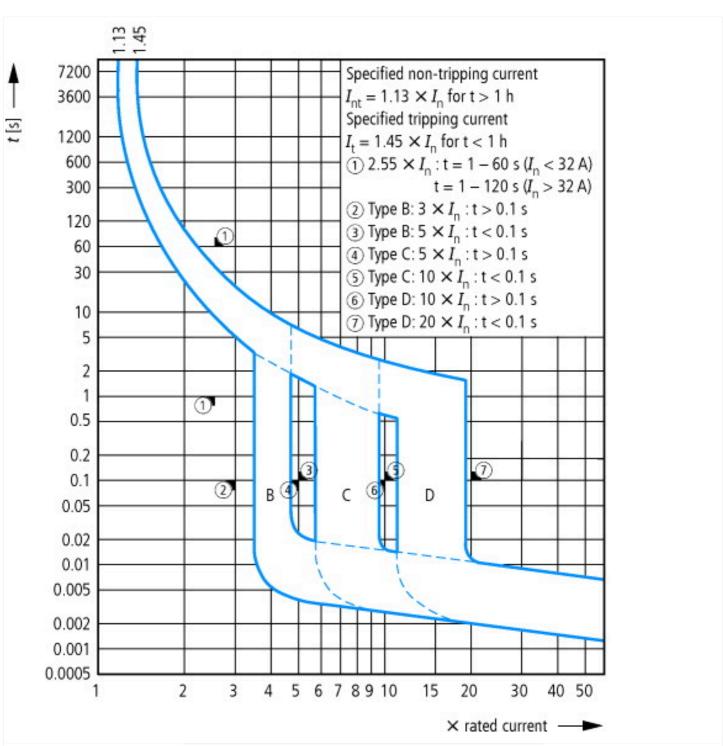


Let-through energy I²t According to IEC/EN 60898

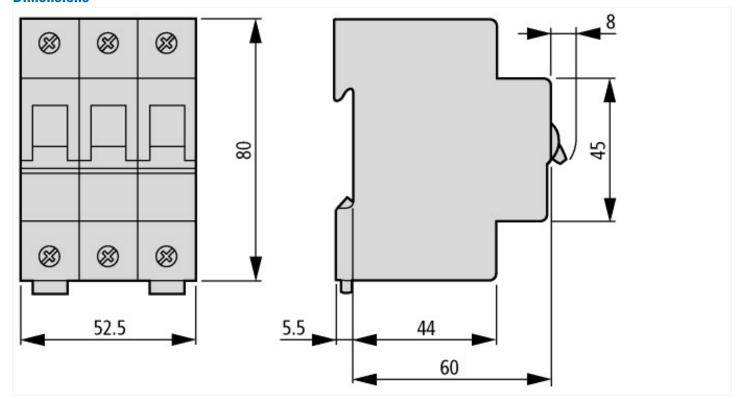








Dimensions



Additional product information (links)

Temperature dependency, derating

 $https://www.eaton.com/content/dam/eaton/technical documentation/technical-data-tables/Derating\ table\ FAZ.pdf$