ENGINEERING TOMORROW



Data Sheet

Pressure transmitter Type **MBS 4010**

For use in non-uniform, high viscous or crystallizing media within industrial applications





The high accuracy flush diaphragm pressure transmitter MBS 4010 is designed for use in non-uniform, high viscous or crystallizing media within industrial applications, and offers a reliable pressure measurement, even under harsh environmental conditions.

The flexible pressure transmitter programme covers a 4-20 mA output signal, absolute or gauge (relative) versions, measuring ranges from 0-0.25 to 0-60 bar.

Excellent vibration stability, robust construction, and a high degree of EMC/EMI protection equip the pressure transmitter to meet the most stringent industrial requirements.

Features

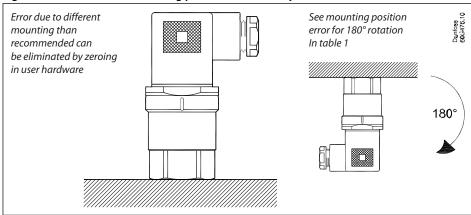
- Designed for use in severe industrial environments
- Enslosure and wetted parts of acid-resistant stainless steel (AISI 316L)
- Pressure ranges in relative (gauge) or absolute up to 60 bar
- Output signal: 4 20 mA
- · Fully digitally compensated
- Accuracy 0.8% FS max
- · USDA-H1 approved oil filling
- For use in ATEX Zone 2 explosive atmosphere
- UL approved



Applications

Recommended mounting position

Figure 1: Recommended mounting position for G1A only





Product specification

Technical data

Table 1: Performance (EN 60770)

Accuracy (incl. non-linearity, hysteresis and repeatability)	\leq ± 0.3% FS (typ.)	
	\leq \pm 0.8% FS (max.) See Accuracy overview below	
Non-linearity BFSL (conformity)	$\leq \pm 0.2\%$ FS	
Hysteresis and repeatability	\leq ± 0.1% FS	
Response time	< 4 ms	
Power-up time	< 50 ms	
Durability, P: 10 – 90% FS	$> 10 \times 10^6$ cycles	

Table 2: Available measuring ranges

	G1/2		G1A				
Pressure range [bar]	Accuracy FS (max.)	Max. Overload pressure [bar]	Burst pressure [bar]	Accuracy FS (max.) ⁽¹⁾	Mounting influence for 180 °C rotation	Max. Overload pressure [bar]	Burst pressure [bar]
-0.25 – 0.50	-	-	-	≤± 1.0%	+ 1.2%	2	50
0.00 - 0.25	-	-	-	≤± 1.0%	+ 2.4%	2	50
0.00 - 0.40	-	-	-	≤± 1.0%	+ 1.2%	2	50
0.00 - 0.60	-	-	-	≤± 1.0%	+ 1.2%	2	50
0.00 – 1.00	-	-	-	≤± 1.0%	+ 0.6%	2	50
0.00 – 1.60	-	-	-	≤± 0.8%	+ 0.4%	8	50
0.00 – 2.50	-	-	-	≤± 0.8%	+ 0.3%	8	50
0.00 - 4.00	≤± 0.8%	2 x FS	4 x FS	≤± 0.8%	-	8	50
0.00 - 6.00	≤± 0.8%	2 x FS	4 x FS	≤± 0.8%	-	20	50
0.00 – 10.00	≤± 0.8%	2 x FS	4 x FS	≤± 0.8%	-	20	50
0.00 – 16.00	≤± 0.8%	2 x FS	4 x FS	≤± 0.8%	-	100	100
0.00 – 25.00	≤± 0.8%	2 x FS	4 x FS	≤± 0.8%	-	100	100
0.00 - 40.00	≤± 0.8%	2 x FS	4 x FS	-	-	-	-
0.00 - 60.00	≤± 0.8%	2 x FS	4 x FS	-	-	-	-

Table 3: Electrical specifications

Nom. output signal (short-circuit protected)	4 – 20 mA
Supply voltage [U _B], polarity protected	9 - 32 V DC
Supply voltage dependency	4 - 20 mA: < 0.1% FS / 10 V
Output limitation (linear output signal up to 1.5 \times rated range)	22.4 mA (typ.)
Load $[R_L]$ (load connected to 0 V)	$R_L \le (U_B - 9 \text{ V}) / 0.02 \text{ A } [\Omega]$

Table 4: Environmental conditions

Sensor operating temperature	Normal		-40 – 85 °C
sensor operating temperature	ATEX Zone 2	-10 – 85 °C	
Media temperature			-40 − 85 °C
Ambient temperature range			-10 – 85 °C
Compensated temperature range			0 – 80 °C
Transport / Storage temperature range			-25 – 85 °C
EMC – Emission			EN 61000-6-3
EMC – Immunity			EN 61000-6-2
Insulation resistance			$> 100 \ \text{M}\Omega$ at 500 V
Mains frequency test			Based on SEN 361503
	Sinusoidal	15.9 mm-pp, 5 Hz – 25 Hz	IEC 60068-2-6
Vibration stability		20 g, 25 Hz – 2 kHz	IEC 00008-2-0
	Random	7.5 g _{rms} , 5 Hz – 1 kHz	IEC 60068-2-64

⁽¹⁾ At recommended mounting position (2) For other mounting angles please contact Danfoss for detailed calculations

Pressure transmitter, type MBS 4010

Shock resistance	Shock	500 g / 1 ms	IEC 60068-2-27
SHOCK resistance	Free fall	1 m	IEC 60068-2-32
Enclosure (depending on electrical connection)			IP65

Table 5: Explosive atmospheres

Zone 2 applications ⁽³⁾	Ex ec IIA T3 Gc -10°C <ta<+85°c< th=""><th>EN60079-0; EN60079-7</th></ta<+85°c<>	EN60079-0; EN60079-7
------------------------------------	---	----------------------

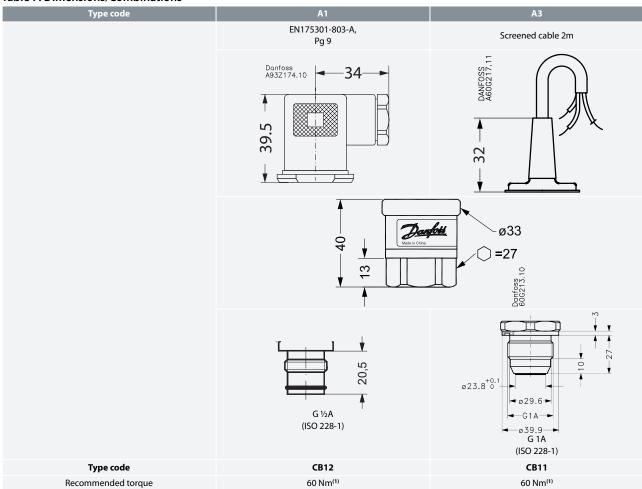
⁽³⁾ When used in ATex Zone 2 areas at low temperatures the cable and plug must be protected against impact

Table 6: Mechanical characteristics

Materials	Wetted parts	EN 10088-1; 1.4404 (AISI 316 L)
	Enclosure	EN 10088-1; 1.4404 (AISI 316 L)
	Electrical connections	Glass filled polyamid PA 6.6
Gasket (above thread)		DIN 3869-33-NBR
Net weight (depending on pressure connection and electrical connection)		0.4 kg

Dimensions/Combinations

Table 7: Dimensions/Combinations



 $^{^{\}mbox{\scriptsize (1)}}$ Zero deviation of approx. 3 mbar can occur.



Figure 2: Chamfer ø19.4 +0.1 after tapping

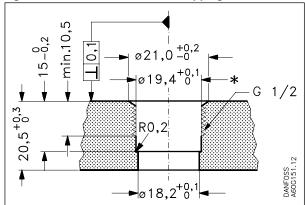
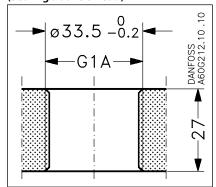


Figure 3: Thread hole for G 1A (Sealing above thread)



Electrical connections

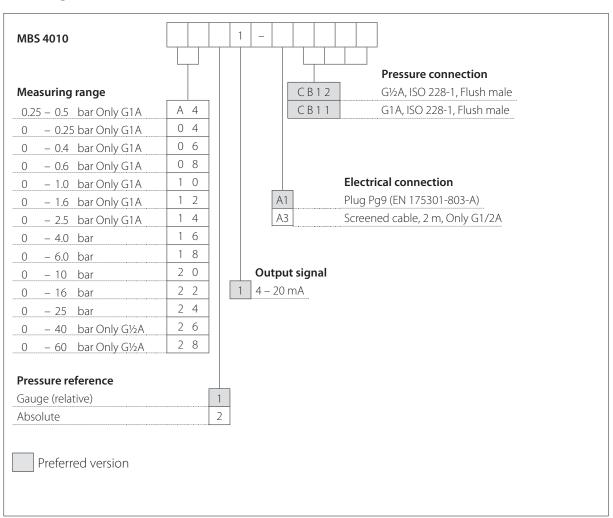
Table 8: Electrical connections

Type code	A1	А3
	3 3 2 1 1	Danfoss
	EN 175301-803-A	2 m screened cable
Ambient temperature	-40 – 85 °C	-40 – 85 °C
Enclosure (IP protection fulfilled together with mating connector)	IP65	IP67
Material	Glass filled polyamid, PA 6.6	Poliolyfin cable with PE shirnkage tubing
Electrical connection, 4 – 20 mA output (2 wire)	Pin1: + supply Pin 2: ÷ supply Pin 3: not used Earth: Connected to MBS enclosure	Brown wire: + supply Black wire: ÷ supply Red wire: not used Orange: not used Screen: not connected to MBS enclosure



Ordering

Ordering standard



• NOTE:

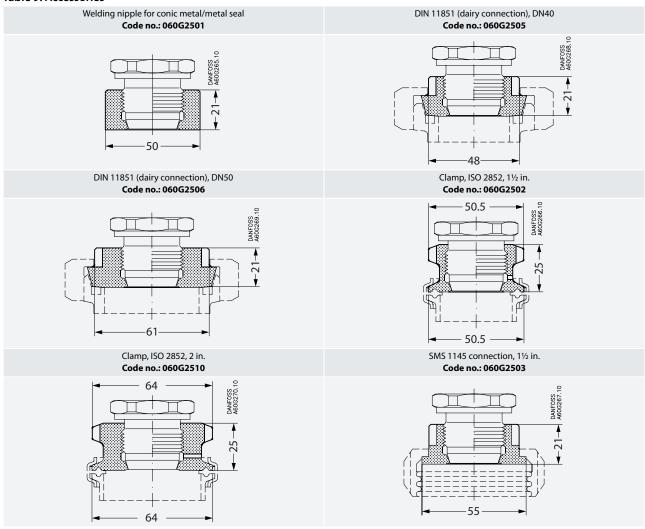
Non-standard build-up combinations may be selected. However, minimum order quantities may apply. Please contact your local Danfoss office for further information or request on other versions.



Accessories

Accessories for G1A, ISO 228-1

Table 9: Accessories





Certificates, declarations and approvals

The list contains all certificates, declarations, and approvals for this product type. Individual code number may have some or all of these approvals, and certain local approvals may not appear on the list.

Some approvals may change over time. You can check the most current status at danfoss.com or contact your local Danfoss representative if you have any questions.

Valid certificates and declarations

Table 10: Certificates and declarations

File name	Document type	Document topic	Approval authority
1786330	Explosive - Safety Certificate	Explosive	CSA
064R9402.00	Manufacturers Declaration	PED	Danfoss
064G9615.06	EU Declaration	ATEX/EMCD/RoHS	Danfoss
060R3160.00	Manufacturers Declaration	China RoHS	Danfoss
Д-DK.БЛ08.В.00302_18	EAC RU	EAC Declaration	EAC RU
DK.C.30.018.A 31316	-	-	GOST
E311982	Electrical - Safety Certificate	-	UL
E494625	Electrical - Safety Certificate	-	UL
E227388	Electrical - Safety Certificate	Hazardous Locations	UL



Online support

Danfoss offers a wide range of support along with our products, including digital product information, software, mobile apps, and expert guidance. See the possibilities below.

The Danfoss Product Store



The Danfoss Product Store is your one-stop shop for everything product related—no matter where you are in the world or what area of the cooling industry you work in. Get quick access to essential information like product specs, code numbers, technical documentation, certifications, accessories, and more.

Start browsing at store.danfoss.com.

Find technical documentation



Find the technical documentation you need to get your project up and running. Get direct access to our official collection of data sheets, certificates and declarations, manuals and guides, 3D models and drawings, case stories, brochures, and much more.

Start searching now at www.danfoss.com/en/service-and-support/documentation.

Danfoss Learning



Danfoss Learning is a free online learning platform. It features courses and materials specifically designed to help engineers, installers, service technicians, and wholesalers better understand the products, applications, industry topics, and trends that will help you do your job better.

Create your Danfoss Learning account for free at www.danfoss.com/en/service-and-support/learning.

Get local information and support



Local Danfoss websites are the main sources for help and information about our company and products. Find product availability, get the latest regional news, or connect with a nearby expert—all in your own language.

Find your local Danfoss website here: www.danfoss.com/en/choose-region.

Spare Parts



Get access to the Danfoss spare parts and service kit catalog right from your smartphone. The app contains a wide range of components for air conditioning and refrigeration applications, such as valves, strainers, pressure switches, and sensors.

Download the Spare Parts app for free at www.danfoss.com/en/service-and-support/downloads.

Any information, including, but not limited to information on selection of product, its application or use, product design, weight, dimensions, capacity or any other technical data in product manuals, catalogues descriptions, advertisements, etc. and whether made available in writing, orally, electronically, online or via download, shall be considered informative, and is only binding if and to the extent, explicit reference is made in a quotation or order confirmation. Danfoss cannot accept any responsibility for possible errors in catalogues, brochures, videos and other material. Danfoss reserves the right to alter its products without notice. This also applies to products ordered but not delivered provided that such alterations can be made without changes to form, fit or function of the product. All trademarks in this material are property of Danfoss A/S or Danfoss group companies. Danfoss and the Danfoss logo are trademarks of Danfoss A/S. All rights reserved.