### Photoelectrics Retro-reflective, Polarized, Transistor Output Type PC50CNP06BAM.





- Range: 6 m
- Adjustable sensitivity
- . Modulated, visible red light, polarized
- Supply voltage: 10 to 30 VDC
- Output: 200 mA, NPN or PNP
- Make and break switching function selectable
- LED for output indication, signal stability and power ON
- Protection: reverse polarity, short-circuit, transients
- Cable and plug versions
- High degree of EMC
- Mute input





#### **Product Description**

The PC50CNP. is a family of general purpose polarized retro-reflective sensors in a compact square 17 x 50 x 50 mm reinforced PC/ABS-housing. They are useful in applications where basic sensors provide adequate sensing

performance. The long sensing range together with sensitivity adjustment gives a very flexible sensor. The DC types are with a transistor output and the configuration is fully programmable (NPN, PNP, NO and NC).

# Ordering Key PC50CNP06BAM1MH

<u> </u>	_PCJUCINPUODAMIIMIT
Туре———	
Housing style ———	
Housing size—	
Housing material——	
Housing length —	
Detection principle—	
Sensing distance——	
Output type —	
Output configuration —	
Connection type —	
Mute input —	
Mute active level ——	

#### **Type Selection**

Housing W x H x D	Range S <sub>n</sub>	Mute	Ordering no. NPN & PNP cable Make & break switching	Ordering no. NPN & PNP plug Make & break switching		
17 x 50 x 50 mm	6 m	High	PC 50 CNP 06 BAMH	PC 50 CNP 06 BAM1MH		
17 x 50 x 50 mm	6 m	Low	PC 50 CNP 06 BAML	PC 50 CNP 06 BAM1ML		

Note: Reflector to be ordered separately

### **Specifications**

Rated operating distance $(S_n)$	Up to 6 m, with reflector type ER 4, ref. target
Blind zone	Max. 20 cm
Sensitivity	Adjustable by single-turn potentiometer
Hysteresis (H) Differential travel	3 - 20%
Temperature drift	≤ 0.5%/°C
Rated operational volt. (U <sub>B</sub> )	10 to 30 VDC (ripple included)
Ripple (U <sub>rpp</sub> )	≤ 10%
Output current Continuous (I <sub>e</sub> ) Short-time (I)	≤ 200 mA ≤ 200 mA, (max. load capacity 100 nF)
No load supply current (I <sub>o</sub> )	≤ 40 mA
Minimum operational current (I <sub>m</sub> )	0.5 mA
OFF-state current (I <sub>r</sub> )	Max. 100 μA

Voltage drop (U <sub>d</sub> )	≤ 2.5 VDC @ 200 mA
Test input	
Impedance	10kΩ
Voltage	
Active high	> 8.5 VDC
Active low	< 3 VDC
Test input response time	
ON-OFF (t <sub>1</sub> )	≤ 200 ms
ON-OFF (t <sub>2</sub> )	≤ 200 ms
Protection	Short-circuit, reverse polarity, transients
Light source	GaAlAs, LED, 660 nm
Light type	visible red, modulated
Sensing angle	± 2° at 1/2 range
Ambient light	Max. 5'000 lux
Operating frequency	500 Hz
Response time	
OFF-ON (t <sub>on</sub> )	≤ 1 ms
ON-OFF (t <sub>OFF</sub> )	≤ 1 ms

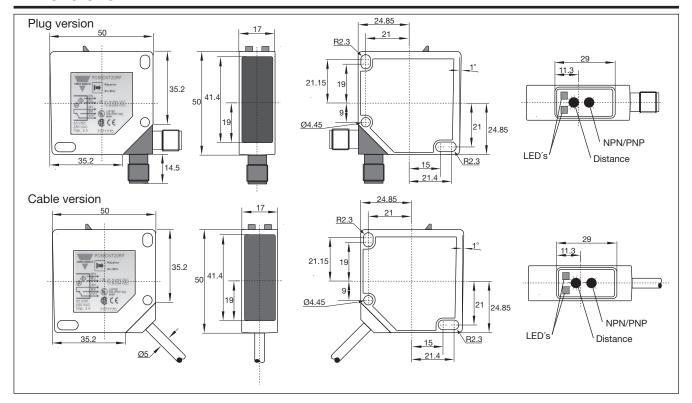


### **Specifications (cont.)**

≤ 300 ms			
Switch selectable			
Make and break (NO + NC)			
LED, yellow			
LED, green			
II (IEC 60664/60664A;			
60947-1)			
3 (IEC 60664/60664A;			
60947-1)			
IP 67 (IEC 60529; 60947-1)			
-20° to +60°C (-4° to +140°F)			
-25° to +80°C (-13° to +176°F)			

	,
Vibration	10 to 150 Hz, 0.5 mm/7.5 g (IEC 60068-2-6)
Shock	2 x 1 m & 100 x 0.5 m (IEC 60068-2-32)
Rated insulation voltage	50 VDC
Housing material Body Front glass Mounting bracket	PC/ABS, grey PMMA, red Steel, galvanized
Connection Cable Plug (M1) Cables for plug (M1)	PVC, grey, 2 m, 5 x 0.34 mm <sup>2</sup> PBTP, M12 x 1 CON.14NF series
Weight	110 g
Approvals	UL
CE-marking	Yes

### **Dimensions**

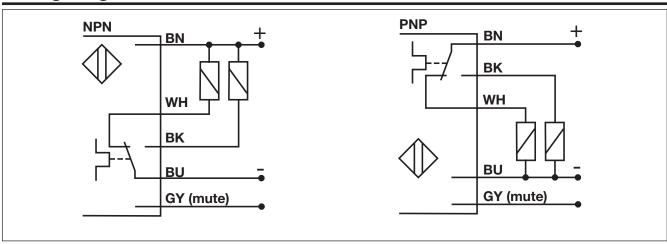




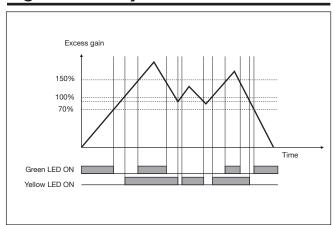
# **Operation Diagram**

tv = Power ON delay					
Power supply					
Target present					
Object present			I		
Break (NC) Output ON	⊢tv –		1		
Make (NO) Output ON			⊢tv⊣		

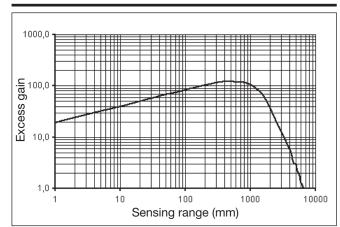
# **Wiring Diagrams**



# **Signal Stability**

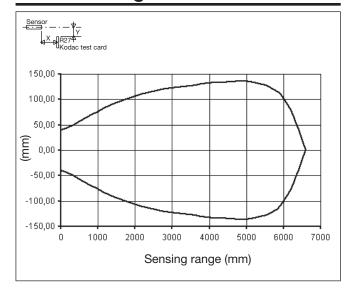


### **Excess Gain**



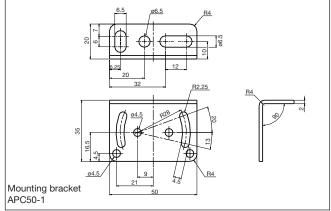


### **Detection Diagram**

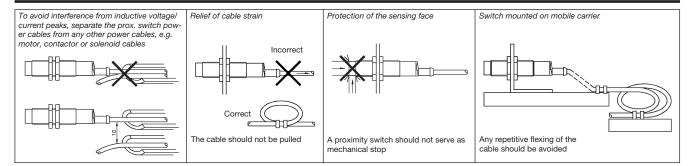


### **Delivery Contents**

- Photoelectric switch: PC50CNP..
- Installation instruction
- Mounting bracket APC50-1
- Packaging: Cardboard box



#### **Installation Hints**



#### **Accessories**

· Reflectors:

**ER-series** 

• Screwdriver for adjustment:

77-001

• Connector type CON.14NF.. series.