DATASHEET - FAZ-C2/2



Miniature circuit breaker (MCB), 2 A, 2p, characteristic: C

Powering Business Worldwide*

Part no. FAZ-C2/2 Catalog No. 278748 Alternate Catalog FAZ-C2/2

No.

EL-Nummer 1695163

(Norway)
Similar to illustration

Delivery program			
Basic function			Miniature circuit-breakers
Number of poles			2 pole
Tripping characteristic			C
Application			Switchgear for industrial and advanced commercial applications
Rated current	In	Α	2
Rated switching capacity acc. to IEC/EN 60947-2	I _{cu}	kA	15
Product range			FAZ

Technical data

	ical

Standards Rated operational voltage Ue VAC 240/415 VDC 60 (per pole) Rated voltage according to UL Rated switching capacity acc. to IEC/EN 60947-2 Rated switching capacity according to UL Max operational voltage according to IEC/EN 60947-2 Rated switching capacity according to IEC/EN 60947-2 (max operational voltage) Rated service short-circuit breaking capacity according to IEC/EN 60947-2 (max operational voltage) Rated service short-circuit breaking capacity according to IEC/EN 60947-2 (max operational voltage) Rated switching capacity according to IEC/EN 60998-1 Rated service short-circuit breaking capacity according to IEC/EN 60898-1 Rated switching capacity according to IEC/EN 60898-1 Rated service short-circuit breaking capacity according to IEC/EN 60898-1 Rated service short-circuit breaking capacity according to IEC/EN 60898-1 Rated service short-circuit breaking capacity according to IEC/EN 60898-1 Rated service short-circuit breaking capacity according to IEC/EN 60898-1 Rated service short-circuit breaking capacity according to IEC/EN 60898-1 Rated service short-circuit breaking capacity according to IEC/EN 60898-1 Rated service short-circuit breaking capacity according to IEC/EN 60898-1 Rated service short-circuit breaking capacity according to IEC/EN 60898-1 Rated service short-circuit breaking capacity according to IEC/EN 60898-1 Rated service short-circuit breaking capacity according to IEC/EN 60898-1 Rated service short-circuit breaking capacity according to IEC/EN 60898-1 Rated service short-circuit breaking capacity according to IEC/EN 60898-1 Rated service short-circuit breaking capacity according to IEC/EN 60898-1 Rated service short-circuit breaking capacity according to IEC/EN 60898-1 Rated service short-circuit breaking capacity according to IEC/EN 60898-1 Rated service short-circuit breaking capacity ac	
Ue V AC 240/415	
Rated voltage according to UL Rated switching capacity acc. to IEC/EN 60947-2 Breaking capacity according to UL Max operational voltage according to IEC/EN 60947-2 Rated switching capacity according to IEC/EN 60947-2 (max operational voltage) Rated service short-circuit breaking capacity according to IEC/EN 60947-2 (max operational voltage) Rated voltage according to IEC/EN 60947-2 (max operational voltage) Rated service short-circuit breaking capacity according to IEC/EN 60947-2 (max operational voltage) Rated voltage according to IEC/EN 60898-1 Rated service short-circuit breaking capacity according to IEC/EN 60898-1 Rated service short-circuit breaking capacity according to IEC/EN 60898-1 Rated service short-circuit breaking capacity according to IEC/EN 60898-1 Rated service short-circuit breaking capacity according to IEC/EN 60898-1 Rated service short-circuit breaking capacity according to IEC/EN 60898-1 Rated service short-circuit breaking capacity according to IEC/EN 60898-1 Rated service short-circuit breaking capacity according to IEC/EN 60898-1 Rated service short-circuit breaking capacity according to IEC/EN 60898-1 Rated service short-circuit breaking capacity according to IEC/EN 60898-1 Rated service short-circuit breaking capacity according to IEC/EN 60898-1 Rated service short-circuit breaking capacity according to IEC/EN 60898-1 Rated service short-circuit breaking capacity according to IEC/EN 60898-1 Rated service short-circuit breaking capacity according to IEC/EN 60898-1 Rated service short-circuit breaking capacity according to IEC/EN 60898-1 Rated service short-circuit breaking capacity according to IEC/EN 60898-1 Rated service short-circuit breaking capacity according to IEC/EN 60998-1 Rated service short-circuit breaking capacity according to IEC/EN 60998-1 Rated service short-circuit breaking capacity according to IEC/EN 60998-1 Rated service short-circuit breaking capacity according to IEC/EN 60998-1 Rated service short-circuit breaking capacity according to	
Rated voltage according to UL Rated switching capacity acc. to IEC/EN 60947-2 Icu KA 15 Breaking capacity according to UL Max operational voltage according to IEC/EN 60947-2 Rated switching capacity according to IEC/EN 60947-2 (max operational voltage) Rated service short-circuit breaking capacity according to IEC/EN 60947-2 (max operational voltage) Rated voltage according to IEC/EN 60898-1 Rated switching capacity according to IEC/EN 60898-1 Rated switching capacity according to IEC/EN 60898-1 Rated service short-circuit breaking capacity according to IEC/EN 60898-1 Rated service short-circuit breaking capacity according to IEC/EN 60898-1 Rated service short-circuit breaking capacity according to IEC/EN 60898-1 Rated service short-circuit breaking capacity according to IEC/EN 60898-1 Rated service short-circuit breaking capacity according to IEC/EN 60898-1 Rated service short-circuit breaking capacity according to IEC/EN 60898-1 Rated service short-circuit breaking capacity according to IEC/EN 60898-1 Rated service short-circuit breaking capacity according to IEC/EN 60898-1 Rated service short-circuit breaking capacity according to IEC/EN 60898-1 Rated service short-circuit breaking capacity according to IEC/EN 60898-1 Rated service short-circuit breaking capacity according to IEC/EN 60898-1 Rated service short-circuit breaking capacity according to IEC/EN 60898-1 Rated service short-circuit breaking capacity according to IEC/EN 60898-1 Rated service short-circuit breaking capacity according to IEC/EN 60898-1 Rated service short-circuit breaking capacity according to IEC/EN 60898-1 Rated service short-circuit breaking capacity according to IEC/EN 60898-1 Rated service short-circuit breaking capacity according to IEC/EN 60947-2 (max by	
Rated switching capacity acc. to IEC/EN 60947-2 Breaking capacity according to UL Max operational voltage according to IEC/EN 60947-2 Rated switching capacity according to IEC/EN 60947-2 (max operational voltage) Rated service short-circuit breaking capacity according to IEC/EN 60947-2 (max operational voltage) Rated voltage according to IEC/EN 6098-1 Rated switching capacity according to IEC/EN 60898-1 Rated switching capacity according to IEC/EN 60898-1 Rated service short-circuit breaking capacity according to IEC/EN 60898-1 Rated service short-circuit breaking capacity according to IEC/EN 60898-1 Rated service short-circuit breaking capacity according to IEC/EN 60898-1 Rated service short-circuit breaking capacity according to IEC/EN 60898-1 Rated service short-circuit breaking capacity according to IEC/EN 60898-1 Rated service short-circuit breaking capacity according to IEC/EN 60898-1 Rated service short-circuit breaking capacity according to IEC/EN 60898-1 Rated service short-circuit breaking capacity according to IEC/EN 60898-1 Rated service short-circuit breaking capacity according to IEC/EN 60898-1 Rated service short-circuit breaking capacity according to IEC/EN 60898-1 Rated service short-circuit breaking capacity according to IEC/EN 60898-1 Rated service short-circuit breaking capacity according to IEC/EN 60898-1 Rated service short-circuit breaking capacity according to IEC/EN 60898-1 Rated service short-circuit breaking capacity according to IEC/EN 60898-1 Rated service short-circuit breaking capacity according to IEC/EN 60898-1 Rated service short-circuit breaking capacity according to IEC/EN 60898-1 Rated service short-circuit breaking capacity according to IEC/EN 60898-1 Rated service short-circuit breaking capacity according to IEC/EN 6098-1 Rated service short-circuit breaking capacity according to IEC/EN 6098-1 Rated service short-circuit breaking capacity according to IEC/EN 6098-1 Rated service short-circuit breaking capacity according to IEC/EN 6098-1 Rated s	
Breaking capacity according to UL Max operational voltage according to IEC/EN 60947-2 Rated switching capacity according to IEC/EN 60947-2 (max operational voltage) Rated service short-circuit breaking capacity according to IEC/EN 60947-2 (max operational voltage) Rated voltage according to IEC/EN 60898-1 Rated voltage according to IEC/EN 60898-1 Rated switching capacity according to IEC/EN 60898-1 Rated service short-circuit breaking capacity according to IEC/EN 60898-1 Rated service short-circuit breaking capacity according to IEC/EN 60898-1 Rated service short-circuit breaking capacity according to IEC/EN 60898-1 Rated service short-circuit breaking capacity according to IEC/EN 60898-1 Rated service short-circuit breaking capacity Rated service short-circuit breaking capacity according to IEC/EN 60898-1 Rated service short-circuit breaking capacity Rated service short-circuit breaking capacity according to IEC/EN 60898-1 Rated service short-circuit breaking capacity according to IEC/EN 60898-1 Rated service short-circuit breaking capacity according to IEC/EN 60898-1 Rated service short-circuit breaking capacity according to IEC/EN 60898-1 Rated service short-circuit breaking capacity according to IEC/EN 60898-1 Rated service short-circuit breaking capacity according to IEC/EN 60898-1 Rated service short-circuit breaking capacity according to IEC/EN 60898-1 Rated service short-circuit breaking capacity according to IEC/EN 60898-1 Rated service short-circuit breaking capacity according to IEC/EN 60898-1 Rated service short-circuit breaking capacity according to IEC/EN 60898-1 Rated service short-circuit breaking capacity according to IEC/EN 60898-1 Rated service short-circuit breaking capacity according to IEC/EN 60898-1 Rated service short-circuit breaking capacity according to IEC/EN 60898-1 Rated service short-circuit breaking capacity according to IEC/EN 60898-1 Rated service short-circuit breaking capacity according to IEC/EN 60898-1 Rated service short-circuit breaking capaci	
Max operational voltage according to IEC/EN 60947-2 Rated switching capacity according to IEC/EN 60947-2 (max operational voltage) Rated service short-circuit breaking capacity according to IEC/EN 60947-2 (max operational voltage) Rated voltage according to IEC/EN 60898-1 Rated switching capacity according to IEC/EN 60898-1 Rated switching capacity according to IEC/EN 60898-1 Rated service short-circuit breaking capacity according to IEC/EN 60898-1 Rated service short-circuit breaking capacity according to IEC/EN 60898-1 Rated service short-circuit breaking capacity according to IEC/EN 60898-1 Rated service short-circuit breaking capacity according to IEC/EN 60898-1 Rated service short-circuit breaking capacity according to IEC/EN 60898-1 Rated service short-circuit breaking capacity according to IEC/EN 60898-1 Rated service short-circuit breaking capacity according to IEC/EN 60898-1 Rated service short-circuit breaking capacity according to IEC/EN 60898-1 Rated service short-circuit breaking capacity according to IEC/EN 60898-1 Rated service short-circuit breaking capacity according to IEC/EN 60898-1 Rated service short-circuit breaking capacity according to IEC/EN 60898-1 Rated service short-circuit breaking capacity according to IEC/EN 60898-1 Rated service short-circuit breaking capacity according to IEC/EN 60898-1 Rated service short-circuit breaking capacity according to IEC/EN 60898-1 Rated service short-circuit breaking capacity according to IEC/EN 60898-1 Rated service short-circuit breaking capacity according to IEC/EN 60898-1 Rated service short-circuit breaking capacity according to IEC/EN 60898-1 Rated service short-circuit breaking capacity according to IEC/EN 60898-1 Rated service short-circuit breaking capacity according to IEC/EN 60898-1 Rated service short-circuit breaking capacity according to IEC/EN 60898-1 Rated service short-circuit breaking capacity according to IEC/EN 60898-1 Rated service short-circuit breaking capacity according to IEC/EN 60898-1 Rated servi	
Rated switching capacity according to IEC/EN 60947-2 (max operational voltage) Rated service short-circuit breaking capacity according to IEC/EN 60947-2 (max operational voltage) Rated voltage according to IEC/EN 60898-1 Rated switching capacity according to IEC/EN 60898-1 Rated switching capacity according to IEC/EN 60898-1 Rated service short-circuit breaking capacity according to IEC/EN 60898-1 Operational switching capacity KA 7.5 Characteristic KA 7.5 B, C, D, K, S, Z Max. back-up fuse Selectivity Class 3	
Rated service short-circuit breaking capacity according to IEC/EN 60947-2 (max operational voltage) Rated voltage according to IEC/EN 60898-1 Rated switching capacity according to IEC/EN 60898-1 Rated service short-circuit breaking capacity according to IEC/EN 60898-1 Rated service short-circuit breaking capacity according to IEC/EN 60898-1 Operational switching capacity KA 7.5 KA 7.5 Characteristic B, C, D, K, S, Z Max. back-up fuse Selectivity Class 3	
operational voltage) Rated voltage according to IEC/EN 60898-1 Rated switching capacity according to IEC/EN 60898-1 Rated service short-circuit breaking capacity according to IEC/EN 60898-1 Rated service short-circuit breaking capacity according to IEC/EN 60898-1 Operational switching capacity kA 7.5 Characteristic B, C, D, K, S, Z Max. back-up fuse A gL/gG Selectivity Class 3	
Rated switching capacity according to IEC/EN 60898-1 Rated service short-circuit breaking capacity according to IEC/EN 60898-1 Operational switching capacity Characteristic Max. back-up fuse Selectivity Class Icn kA 10 7,5 kA 7,5 B, C, D, K, S, Z A gL/gG 125 3	
Rated service short-circuit breaking capacity according to IEC/EN 60898-1 Operational switching capacity KA 7.5 Characteristic B, C, D, K, S, Z Max. back-up fuse A gL/gG Selectivity Class 3	
Operational switching capacity kA 7.5 Characteristic B, C, D, K, S, Z Max. back-up fuse A gL/gG 125 Selectivity Class 3	
Characteristic B, C, D, K, S, Z Max. back-up fuse A gL/gG 125 Selectivity Class 3	
Max. back-up fuse A gL/gG 125 Selectivity Class 3	
Selectivity Class 3	
Pr.	
lifespan	
Lifespan Operations > 10000	
Direction of incoming supply as required	
Mechanical	
Standard front dimension mm 45	
Enclosure height mm 80	
Mounting width per pole mm 17.5	
Mounting IEC/EN 60715 top-hat rail	
Degree of Protection IP20, IP40 (when fitted)	
Terminals top and bottom Twin-purpose terminals	
Terminal protection Finger and back-of-hand proof to BGV A2	
Terminal capacities mm ²	
mm ² 1 x 25	
mm ² 2 x 10	

Thickness of busbar material	mm	0.8 2
Mounting position		As required

Design verification as per IEC/EN 61439

Design verification as per IEG/EN 01439			
Technical data for design verification			
Rated operational current for specified heat dissipation	In	Α	2
Heat dissipation per pole, current-dependent	P _{vid}	W	0
Equipment heat dissipation, current-dependent	P _{vid}	W	2.8
Static heat dissipation, non-current-dependent	P _{vs}	W	0
Heat dissipation capacity	P _{diss}	W	0
Operating ambient temperature min.		°C	-40
Operating ambient temperature max.		°C	75
			linear, per +1 °C, results in a 0.5% reduction of current carrying capacity
IEC/EN 61439 design verification			
10.2 Strength of materials and parts			
10.2.2 Corrosion resistance			Meets the product standard's requirements.
10.2.3.1 Verification of thermal stability of enclosures			Meets the product standard's requirements.
10.2.3.2 Verification of resistance of insulating materials to normal heat			Meets the product standard's requirements.
$10.2.3.3\ Verification\ of\ resistance\ of\ insulating\ materials\ to\ abnormal\ heat\ and\ fire\ due\ to\ internal\ electric\ effects$			Meets the product standard's requirements.
10.2.4 Resistance to ultra-violet (UV) radiation			Meets the product standard's requirements.
10.2.5 Lifting			Does not apply, since the entire switchgear needs to be evaluated.
10.2.6 Mechanical impact			Does not apply, since the entire switchgear needs to be evaluated.
10.2.7 Inscriptions			Meets the product standard's requirements.
10.3 Degree of protection of ASSEMBLIES			Does not apply, since the entire switchgear needs to be evaluated.
10.4 Clearances and creepage distances			Meets the product standard's requirements.
10.5 Protection against electric shock			Does not apply, since the entire switchgear needs to be evaluated.
10.6 Incorporation of switching devices and components			Does not apply, since the entire switchgear needs to be evaluated.
10.7 Internal electrical circuits and connections			Is the panel builder's responsibility.
10.8 Connections for external conductors			Is the panel builder's responsibility.
10.9 Insulation properties			
10.9.2 Power-frequency electric strength			Is the panel builder's responsibility.
10.9.3 Impulse withstand voltage			Is the panel builder's responsibility.
10.9.4 Testing of enclosures made of insulating material			Is the panel builder's responsibility.
10.10 Temperature rise			The panel builder is responsible for the temperature rise calculation. Eaton will provide heat dissipation data for the devices.
10.11 Short-circuit rating			Is the panel builder's responsibility. The specifications for the switchgear must be observed.
10.12 Electromagnetic compatibility			Is the panel builder's responsibility. The specifications for the switchgear must be observed.
10.13 Mechanical function			The device meets the requirements, provided the information in the instruction leaflet (IL) is observed.

Technical data ETIM 7.0

Circuit breakers and fuses (EG000020) / Miniature circuit breaker (MCB) (EC000042)

Electric engineering, automation, process control engineering / Electrical installation, device / Miniature circuit breaker system (MCB) / Miniature circuit breaker (MCB)

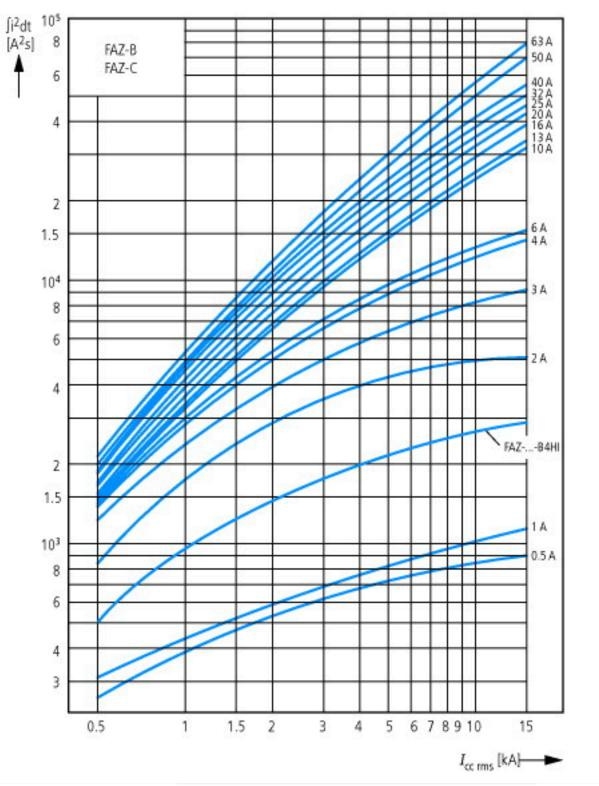
(ecl@ss10.0.1-27-14-19-01 [AAB905014])		
Release characteristic		C
Number of poles (total)		2
Number of protected poles		2
Rated current	Α	2
Rated voltage	V	400
Rated insulation voltage Ui	V	440
Rated impulse withstand voltage Uimp	kV	4
Rated short-circuit breaking capacity Icn EN 60898 at 230 V	kA	10
Rated short-circuit breaking capacity Icn EN 60898 at 400 V	kA	10
Rated short-circuit breaking capacity Icu IEC 60947-2 at 230 V	kA	15

Rated short-circuit breaking capacity Icu IEC 60947-2 at 400 V	kA	15
Voltage type		AC
Frequency	Hz	50 - 60
Current limiting class		3
Suitable for flush-mounted installation		No
Concurrently switching N-neutral		No
Over voltage category		3
Pollution degree		2
Additional equipment possible		Yes
Width in number of modular spacings		2
Built-in depth	mm	70.5
Degree of protection (IP)		IP20
Ambient temperature during operating	°C	-25 - 75
Connectable conductor cross section multi-wired	mm²	1 - 25
Connectable conductor cross section solid-core	mm²	1 - 25

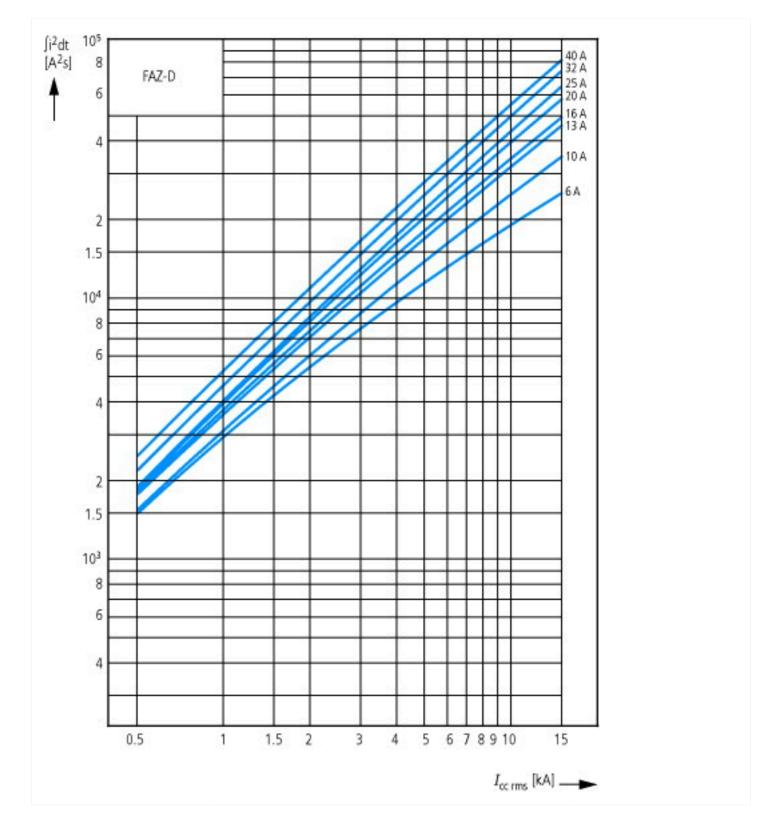
Approvals

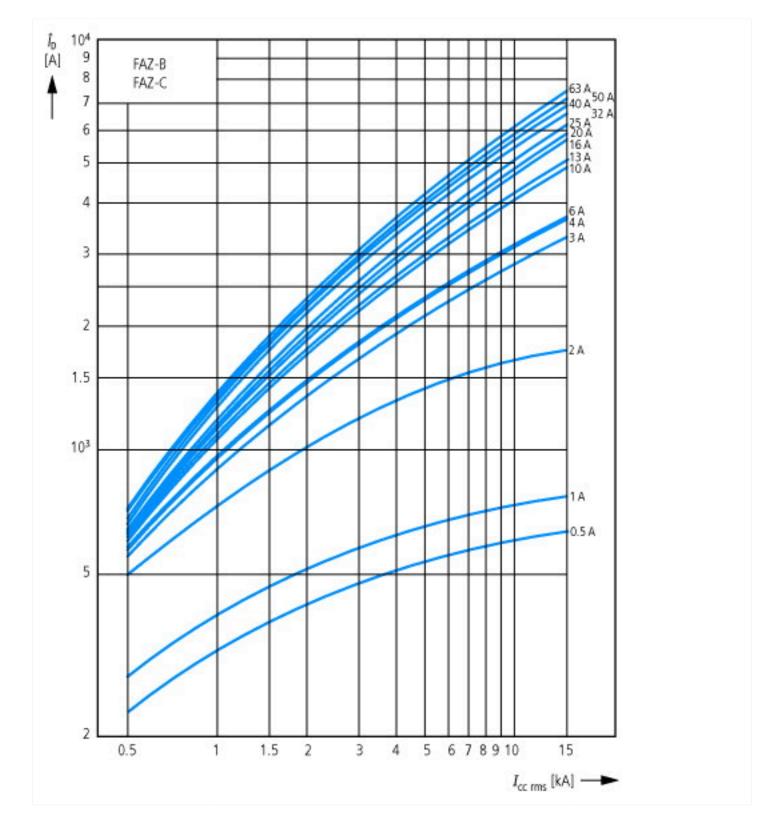
• • • • • • • • • • • • • • • • • • • •	
Product Standards	IEC/EN 60947-2; IEC/EN 60898; EN 45545-2; IEC 61373; UL 1077; CSA-C22.2 No. 235; CE marking
UL File No.	E177451
UL Category Control No.	QVNU2, QVNU8
CSA File No.	204453
CSA Class No.	3215-30
North America Certification	UL recognized, CSA certified
Conditions of Acceptability	Supplementary Protector only
Suitable for	Branch Circuits; not as BCPD
Current Limiting Circuit-Breaker	No
Max. Voltage Rating	480Y/277 VAC; 96 VDC
Degree of Protection	IEC: IP20; UL/CSA Type: -

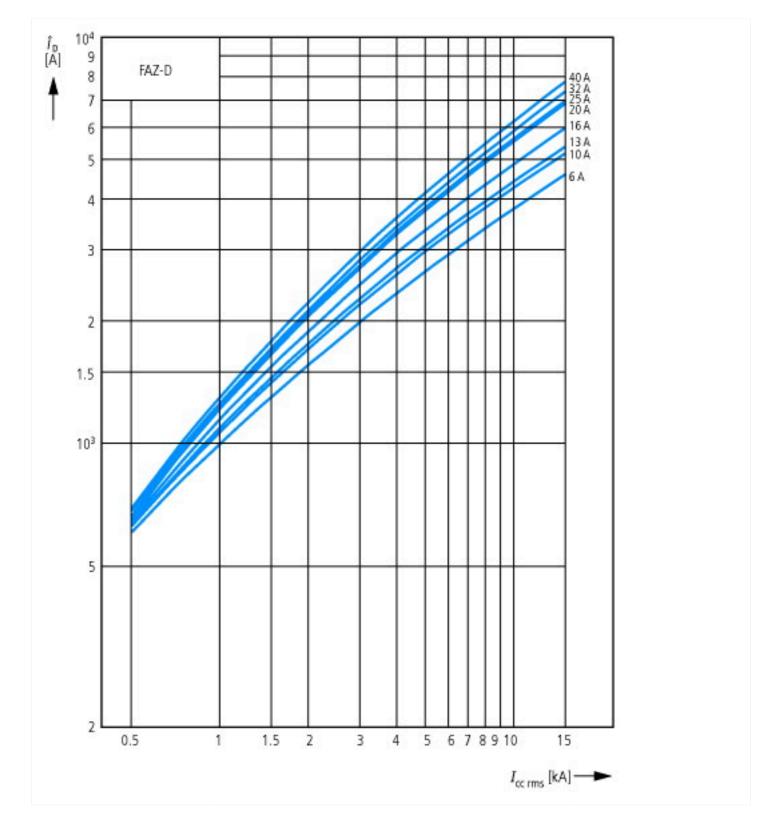
Characteristics

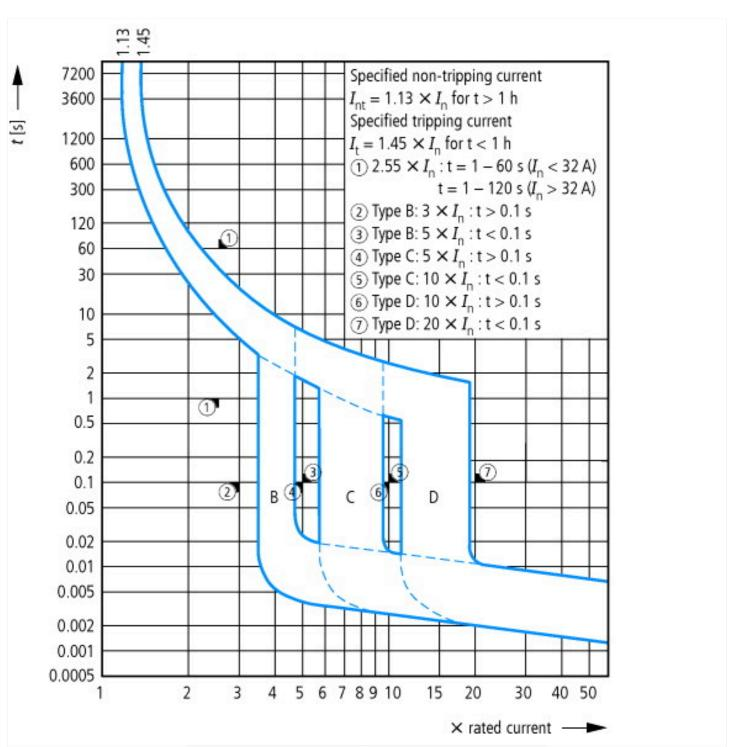


Let-through energy I²t According to IEC/EN 60898





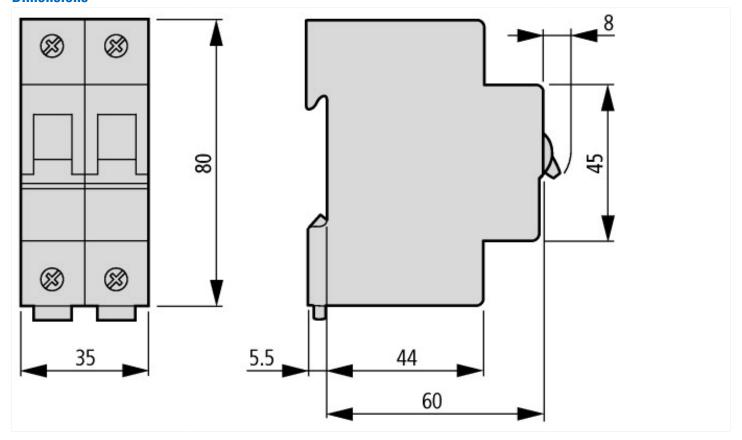




Tripping characteristic at 30 °C: B, C, D to IEC/EN 60898

09/06/2021

Dimensions



Additional product information (links)

Temperature dependency, derating

 $https://www.eaton.com/content/dam/eaton/technical documentation/technical-data-tables/Derating\ table\ FAZ.pdf$