Installation guide

# Shut-off ball valve for R744 (45 bar/650 psi)

Type GBC 6s to GBC 42s

Refrigerant: R744 (CO<sub>2</sub>)

Max. working pressure (PS/MWP): 45 bar/650 psi

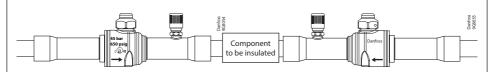
**Temperature range:** 

-40 °C - 100 °C / -40 °F - 212 °F

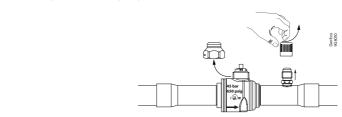
 $\dot{\mathbb{N}}$ 

**Warning:** Applicable to all common non-flammable refrigerants, excluding R717 and to noncorrosive gases/liquids dependent on sealing material compatibility.

The design pressure shall not be less than the value outlined in Section 9.2 of ANSI/ASHRAE 15 for the refrigerant used in the system. Only authorized persons are allowed to operate this valve, as closing can cause build-up of excessive pressure in the system. For the application use with R744 as part of a secondary loop or cascade system should refer to the datasheet for more attentions.



Remove cap and access cap (if present)

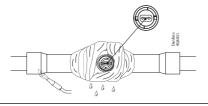


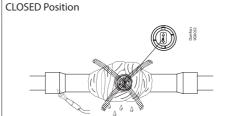
### Opening valve



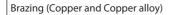
Valve size	Max. Torque	
	Nm	ft-lbs
6s – 22s	7	5.2
28s	17	12.6
35s	20	14.8
42s	34	25.2

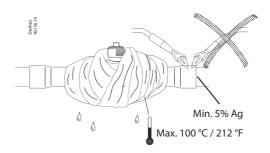




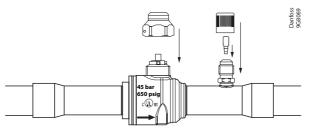






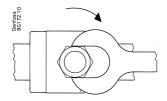


# Install Schrader valve (if present) and cap



Install Schrader valve with approx. torque 0.3 Nm / 0.2 ft-lbs

#### Tighten cap



## Tighten the cap with approx. torque

Valve size	Max. Torque	
	Nm	ft-lbs
6s – 22s	15	11.0
28s – 35s	20	14.8
42s	32	23.6

