

## **Datasheet**

# **Electronic Solar Heat Regulator SH-E01**

## **Application**



The regulator is used for utility water management in solar heating systems. The solar heat circuit circulation pump is controlled on the basis of the differential temperature between the solar collector and the hot-water tank.

If the differential temperature is higher than the preset start-up temperature differential, the circulation pump will be in operation. The pump will run until the temperature differential is 2°C.

#### **Functions**

The regulator is simple to install and easy to operate for the end-user:

- Electrical connections on wall plate
- Installer settings on regulator back
- Pump exercise

- User settings on regulator front
- Design suitable for use in any room
- Fault indication in display
- Forced cooling in case of overtemperature
- 24-hour backup in case of power failure

## Ordering

Product	Туре	Code Number
gulator including 2 temperature sensors SH-E01		088H2001
Regulator excluding temperature sensors		088H2000
2 temperature sensor	-	088H2050

Accessories		
Sensor pocker, brass	length 111 mm	017-437000
Sensor pocker, brass	length 180 mm	017-436766
Heat-conductive paste, aluminium	-	041E011400

## **Data - Electronic Regulator**

Supply voltage	230 V AC ±10%	
Power consumption	25-42 mA	
Switching action	Type 1B	
Pump output	230 V AC, max. 2(1)A	
Alarm output	230 V AC, max. 2(1)A	
Connections	2 x NTC sensor, pump, external alarm	
Enclosure	IP40	
Ambient temperature	0 to 45 °C	
Transport temperature	-20 to 60 °C	
Min. operating value	0.5 °C/minute	
Control pollution situation	Pollution degree 2	
Ball pressure T	75 ℃	
Rated impulse voltage	2.5 KV	
Software classification	Class A	
Dimensions, H x W x D	90 x 135 x 26 mm	
Weight	215 g	
Temperature display	T1, solar collector: -9 to 150 °C. T2, tank bottom: 0 to 99 °C	
Approvals	EN60730-2-9, LVD, 2006/95/EC, EN60730-1, DTI type approval obtained, EMC 2004/108/EC	

Part No. 866v02 06/16



## **Datasheet**

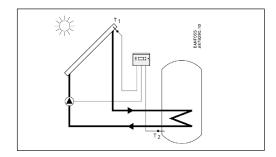
## **Solar Heat Regulator - SH-E01**

### **Data - Temperature Sensor**

Туре	NTC	
Temperature Range	-20 to 200 °C	
Sensor Accuracy	Max. 2% of full scale:	-40 til 90 °C: ±1.0 °C, 90 til 150 °C: ±2.5 °C 150 til 200 °C: ±3.5 °C
Sensor diameter x length	Ø 6 mm x 50 mm	
Cable	3 m. 0.5 m approved for 200 °C, the rest for 105 °C	

Sensor cables can be extended by double-insulated cable, min. 2 x 0.75 mm<sup>2</sup>, max. length 50 m.

## **Operating Principle**



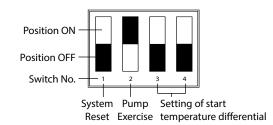
T1: Temperature sensor in solar collector

T2: Temperature sensor in hot water tank

Circulation pump

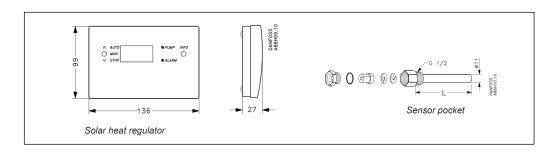
Solar heat controller

## **Installer Settings**

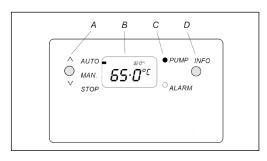


Switch No.		Start temp.	
3	4	differential	
OFF	OFF	5°C	
OFF	ON	10°C	
ON	OFF	15℃	
ON	ON	20°C	

#### **Dimensions**



## **User Settings**



- A) Setting of pump operation pattern: AUTO, MAN or STOP.
- B) Display mode:

Temperature, output or fault in alarm mode.

- C) Indication of pump operating mode and alarm
  - Green lamp is lit when pump is running
  - Red lamp indicates alarm
- D) Shift between display modes: Temperature or solar heat output

Danfoss can accept no responsibility for possible errors in catalogues, brochures, and other printed material. Danfoss reserves the right to alter its products without notice. This also applies to products already on order provided that such alterations can be made without subsequent changes being necessary in specifications already agreed.

All trademarks in this material are property of the respective companies. Danfoss and the Danfoss logotype are trademarks of Danfoss A/S. All rights reserved.



## Danfoss Ltd.

Ampthill Road Bedford MK42 9ER Tel: 01234 364621 Fax: 01234 219705

Email: ukheating@danfoss.com Website: www.heating.danfoss.co.uk

2 Part No. 866v02 06/16 VD785302