
Safety Magnetic Sensors Cylindrical Safety Magnetic Sensors Types SMSA2P03, SMSA3P03



Product Description

The SMSAXP03 series is designed in conformity with EN ISO 12100:2010, EN 60204-1 and EN 1088. It is characterised by multiple flux coding and is suited for

applications up to safety Category 4, in accordance with EN ISO13849-1:2015 when connected to appropriate safety devices.

Ordering Key	SMS A2 P 03
Safety magnetic sensor —— Diameter ——— Housing material ——— Contact type ————	

in accordance with EN ISO13849-1:2015 when connected to appropriate safety devices

Type Selection

Output	Operating distance	Safety category	Item code
2 NO	16 mm	4	SMSA2P03
2 NO	16 mm		SMSA3P03

Output Specifications

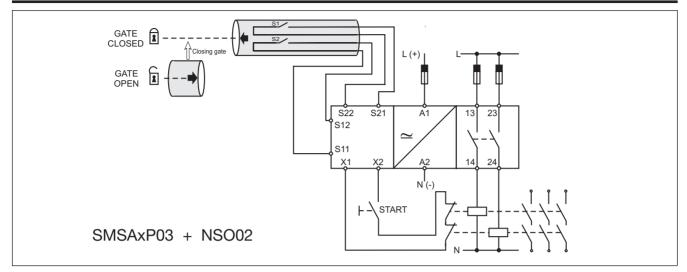
Output	Catagory 4	
Output	Category 4 (EN ISO13849-1:2015) 2 NO	
Output connection	Cable (PVC, AWG 26, L = 2 m, 4 x 0.15 mm²)	
Contact ratings Max Switching Voltage Max Switching Current Max Switching Power	100 VAC 0.25 A 5 VA	

General Specifications

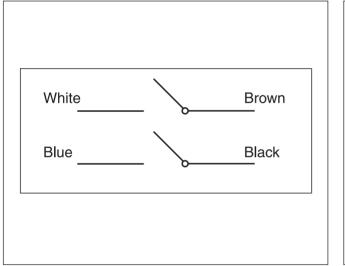
Operating distance ON	16 ± 5 mm
Release distance OFF	20 ± 6 mm
Reset distance	20 ± 6 mm
Suitable magnetic unit SMSA2P03 SMSA3P03	CLSA2 CLSA3
Misalignment	max ± 2 mm
Housing Dimensions SMSA2P03 SMSA3P03 Material	M18x1 M30x1.5 Plastic
Weight	Approx. 70 g
Environment Degree of protection Operating temperature Storage temperature CE-marking	IP 67 -25 ÷ +70 °C -25 ÷ +70 °C Yes



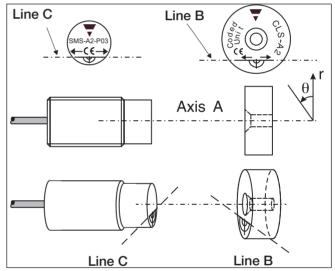
Application



Wiring Diagrams



Operating Directions



Dimensions

