



At the end of this document you will find links to products related to this catalog. You can go directly to our shop by clicking HERE. HERE



Please be informed that the data shown in this PDF Document is generated from our Online Catalog. Please find the complete data in the user's documentation. Our General Terms of Use for Downloads are valid (http://phoenixcontact.com/download)



The figure shows a 10-position version of the product

Header, Nominal current: 8 A, Rated voltage (III/2): 250 V, Number of positions: 2, Pitch: 3.5 mm, Color: black, Contact surface: Tin, Mounting: THR soldering, The maximum current depends on the plug used. The lower of the two current values apply for plug and pin strip. The pin strip is made of highly temperature resistant plastic and is thus suitable for the reflow process.

#### Why buy this product

- Suitable for wave and reflow soldering processes
- Optimum pin geometry for all COMBICON pin strip connectors



### **Key Commercial Data**

Packing unit	250 STK
GTIN	4 017918 883263

#### Technical data

#### **Dimensions**

Length	2.8 mm
Pitch	3.50 mm
Dimension a	3.5 mm
Width	7 mm
Constructional height	9.2 mm
Height	12.7 mm
Length of the solder pin	3.5 mm
Pin dimensions	1 mm
Hole diameter	1.2 mm

#### General

Range of articles	PST 1,0/V
Insulating material group	Illa
Rated surge voltage (III/3)	2.5 kV



### Technical data

### General

Rated surge voltage (III/2)	2.5 kV		
Rated surge voltage (II/2)	2.5 kV		
Rated voltage (III/3)	160 V		
Rated voltage (III/2)	250 V		
Rated voltage (II/2)	250 V		
Connection in acc. with standard	EN-VDE		
Nominal current I <sub>N</sub>	8 A (depends on the plug used)		
Maximum load current	8 A (depends on the plug used)		
Insulating material	PA		
Flammability rating according to UL 94	V0		
Color	black		
Number of positions	2		

### Standards and Regulations

Connection in acc. with standard	EN-VDE
	CUL
Flammability rating according to UL 94	V0

### Classifications

### eCl@ss

eCl@ss 4.0	272607xx
eCl@ss 4.1	27260701
eCl@ss 5.0	27260701
eCl@ss 5.1	27260701
eCl@ss 6.0	27260704
eCl@ss 7.0	27440402
eCl@ss 8.0	27440402
eCI@ss 9.0	27440402

#### **ETIM**

ETIM 3.0	EC001121
ETIM 4.0	EC002637
ETIM 5.0	EC002637

### UNSPSC


UNSPSC 6.01	30211801
UNSPSC 7.0901	39121432
UNSPSC 11	34131203
UNSPSC 12.01	39121432
UNSPSC 13.2	39121432



# Approvals Approvals Approvals UL Recognized / cUL Recognized / EAC / SEV / CCA / cULus Recognized Ex Approvals Approvals submitted Approval details UL Recognized **\$\)** В Nominal current IN 10 A Nominal voltage UN 300 V cUL Recognized В Nominal current IN 10 A Nominal voltage UN 300 V EAC SEV Nominal current IN 6 A Nominal voltage UN 160 V CCA 6 A Nominal current IN Nominal voltage UN 160 V

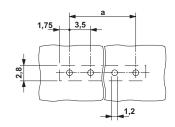


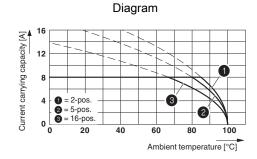
## Approvals



### **Drawings**

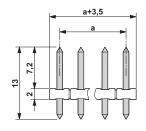
#### Drilling diagram





Derating curve for: PTDA 1,5/..-PH-3,5 with PST 1,0/..-3,5

#### Dimensional drawing





Phoenix Contact 2016 © - all rights reserved http://www.phoenixcontact.com

PHOENIX CONTACT GmbH & Co. KG Flachsmarktstr. 8 32825 Blomberg

Germany

Tel. +49 5235 300 Fax +49 5235 3 41200

http://www.phoenixcontact.com





Below is a list of articles with direct links to our shop Electric Automation Network where you can see:

- Quote per purchase volume in real time.
- Online documentation and datasheets of all products.
- Estimated delivery time enquiry in real time.
- Logistics systems for the shipment of materials almost anywhere in the world.
- Purchasing management, order record and tracking of shipments.

To access the product, <u>click on the green button</u>.

Product	Code	Reference	Product link
Header, Nominal current: 8 A, Rated voltage (III/2): 250 V, Number of positions: 2, Pitch: 3.5 mm, Color: black, Contact surface: Tin, Mounting: Soldering, The maximum current depends on the plug used. The lower of the two current values apply for plug and pin strip. The pin strip is made of highly temperature resistant plastic and is thus suitable for the reflow process.	1945096	PST 1,0/ 2-3,5	Buy on EAN