



At the end of this document you will find links to products related to this catalog. You can go directly to our shop by clicking HERE. HERE



Please be informed that the data shown in this PDF Document is generated from our Online Catalog. Please find the complete data in the user's documentation. Our General Terms of Use for Downloads are valid (http://phoenixcontact.com/download)



Sensor/actuator flush-type connector, male connector, 17-pos., M12 SPEEDCON, shielded, A-coded, rear/ screw mounting with M16 thread, with straight solder pins



Key Commercial Data

Packing unit	20 STK		
Minimum order quantity	20 STK		
GTIN	4 046356 534048		

Technical data

Dimensions

Length of the solder pin	6 mm
Ambient conditions	

Ambient conditions

Ambient temperature (operation) -25 °C 85 °C (Plug / socket)	
	-40 °C 85 °C (without mechanical actuation)
Degree of protection	IP67

General

Note	The electrical and mechanical data specified assume that the connector pair is correctly locked and mounted. If the connector is unlocked and if there is a danger of contamination, the connector must be sealed using a protective cap > IP54. Influences arising from litz wires, cables or PCB assembly must also be taken into consideration.	
Rated current at 40°C	1.5 A	
Rated voltage	30 V	
Rated surge voltage	0.8 kV	
Number of positions	17	
Insulation resistance	\geq 100 M Ω	
Coding	A - standard	
Standards/regulations	M12 connector IEC 61076-2-101	



Technical data

General

Status display	No	
Overvoltage category	Ш	
Degree of pollution	3	
Connection method	Solder pins	
Insertion/withdrawal cycles	> 100	
Torque	3 Nm 4 Nm (Installation-side)	
Mounting type	Rear mounting M16 x 1.5 With flat nut	

Material

Flammability rating according to UL 94	V0	
Contact material	CuZn	
Contact surface material	Au	
Contact carrier material	PA 66	
Material, knurls	Zinc die-cast, nickel-plated	
Sealing material	NBR	

Cable

Ambient temperature (operation)	-40 °C 85 °C (cable, fixed installation)	
	-25 °C 85 °C (cable, flexible installation)	

Standards and Regulations

Standard designation	M12 connector
Standards/regulations	IEC 61076-2-101
Flammability rating according to UL 94	V0

Classifications

eCl@ss

eCl@ss 4.0	27140815
eCl@ss 4.1	27140815
eCl@ss 5.0	27143423
eCl@ss 5.1	27143423
eCl@ss 6.0	27279220
eCl@ss 7.0	27440103
eCl@ss 8.0	27440103

ETIM

ETIM 2.0	EC001297
ETIM 3.0	EC002061
ETIM 4.0	EC002061
ETIM 5.0	EC002061



Classifications

UNSPSC

UNSPSC 6.01	31251501
UNSPSC 7.0901	31251501
UNSPSC 11	31251501
UNSPSC 12.01	31251501
UNSPSC 13.2	39121413

Approvals

Approvals

Approvals

EAC

Ex Approvals

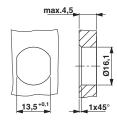
Approvals submitted

Approval details

EAC

Drawings

Dimensional drawing



Schematic diagram

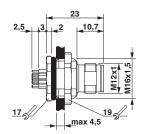


Pin assignment M12 male connector, 17-pos., male side view

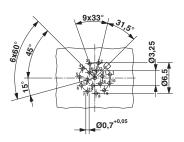
Housing cutout for M16 fastening thread, mounting panel with feed-through hole (alternatively with area as anti-rotation protection for panel thicknesses > 2 mm up to max. 4.5 mm)



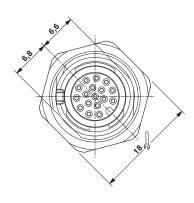
Dimensional drawing



Drilling diagram



Dimensional drawing



M12 front view

Phoenix Contact 2016 © - all rights reserved http://www.phoenixcontact.com

PHOENIX CONTACT GmbH & Co. KG Flachsmarktstr. 8 32825 Blomberg Germany

Tel. +49 5235 300 Fax +49 5235 3 41200

http://www.phoenixcontact.com





Below is a list of articles with direct links to our shop Electric Automation Network where you can see:

- Quote per purchase volume in real time.
- Online documentation and datasheets of all products.
- Estimated delivery time enquiry in real time.
- Logistics systems for the shipment of materials almost anywhere in the world.
- Purchasing management, order record and tracking of shipments.

To access the product, click on the green button.

Product	Code	Reference	Product link
Sensor/actuator flush-type connector, male connector, 17-pos., M12 SPEEDCON, shielded, A-coded, rear/screw mounting with M16 thread, with straight solder pins	1441846	SACC-DSI- M12MS-17CON- M16	Buy on EAN